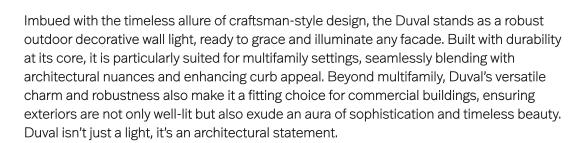
# Duval Architectual Outdoor









## **LED Engine**

Color Temp (CCT): 3000K, 3500K, 4000K

CRI: 80+ (consult factory for 90+)

Life Expectancy: L70 rated at 50,000+ hours

Output: Min 899 Lumens
Max 1826 Lumens

#### Driver

Type: Constant current, Class 2, 120-277 Vac,

50/60Hz

Dimming: 0-10V and phase (trailing edge)

Efficiency: Min 92%

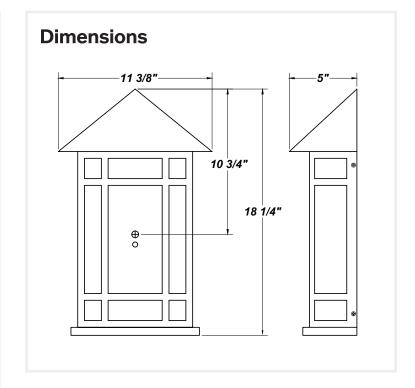
Operating Temp: -40°C / -40°F to 50°C / 122°F

FCC Noise: Meets FCC Title 47 EMC Part 15 limits

#### Certifications

Location Listing: Wet Location Rated for Wall Mounting

Other: Buy America Compliant



### Construction

**Housing:** formed aluminum with luminous White Acrylic Panels. **Finish:** high quality polyester powder coating, various finishes. **Mounting:** wall-mounted over a 4-inch junction box.











# **Catalog String**

Fixture Core	DV		2		UNIV
	- 1		3	4	5
Aesthetics & Options					
	6	7		8	

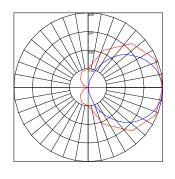
# **Product Specifications**

1 — Product Code	2 — Trim	3 — Wattage	4 — Dimming	5 — Voltage
DV	Not Applicable	<b>L18.0</b> (TE only) <b>L37.0</b> (ZE only)	<b>ZE -</b> 0-10V <b>TE -</b> Trailing Edge	<b>UNIV -</b> (120V-277V)

6 — Finish	7 — CCT	8 — Options
FBK - Fine Textured Black	<b>30K -</b> 3000K	F - Fused
FBZ - Fine Textured Bronze	<b>35K -</b> 3500K	TP - Tamper Resistant Screws
FWH - Fine Textured White	<b>40K -</b> 4000K	SPD - Surge Protection Device
FSV - Fine Textured Silver		

## **Performance**

Wattage	Delivered Lumens	Efficacy LM/W	ССТ
L18.0	899	45	3000K
L37.0	1826	43	



#### **Polar Graph Details:**

**IES File Name:** DUVAL LED L37.0-WAL-30K.IES

Maximum Candela = 455 Located At Horizontal Angle = 0, Vertical Angle = 85

#1 - Vertical Plane Through Horizontal Angles (0 - 180) (Through Max. Cd.)

# 2 - Horizontal Cone Through Vertical Angle (85) (Through Max. Cd.)

BUG Rating: B0-U4-G2







