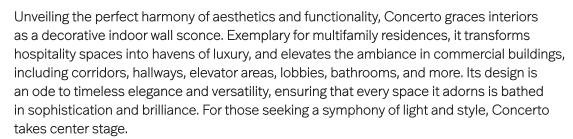
Concerto

Architectual Indoor









LED Engine

Color Temp (CCT): 3000K, 3500K, 4000K

CRI: 80+ (consult factory for 90+)

Life Expectancy: L70 rated at 50,000+ hours

Binning: 3-step Macadam Output: 2640 Source Lumens

Driver

Type: Constant current, Class 2, 120-277 Vac,

50/60Hz

Dimming: Phase (leading or trailing edge)

Efficiency: Min 92%

Operating Temp: -40°C / -40°F to 50°C / 122°F

FCC Noise: Meets FCC Title 47 EMC Part 15 limits

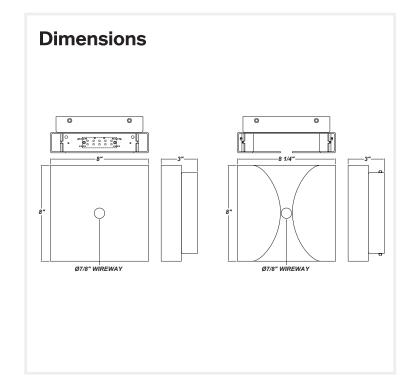
Certifications

Location Listing: Damp Location Rated For Wall

Mounting

Other: ADA Compliant

Buy America Compliant



Construction

Housing: formed aluminum. Finish: high quality polyester powder coating, various finishes. Mounting: wall-mounted over 4-inch junction box











Concerto





Catalog String

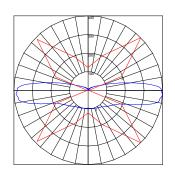
Fixture Core	СТО				UNIV
	1	2	3	4	5
Aesthetics & Options					
	6	7		8	

Product Specifications

1 — Product Code	2 — Trim	3	— Wattage	4 — Dimming	5 — Voltage
СТО	STD (Blank) DIA DL UDL	ı	. 21.6	LT - Leading/Trailing Edge	UNIV - (120V-277V)
6 — Finish	7 -	– CCT	8 — Options		
FBK - Fine Textured Black FBZ - Fine Textured Bronze FWH - Fine Textured White FSV - Fine Textured Silver	351	K - 3000K K - 3500K K - 4000K	SPD - Surpe Pro	tection Device	

Performance

Wattage	Source Lumens	Efficacy LM/W	ССТ
L21.6	1345	124.5	3000K



Polar Graph Details:

IES File Name: CTO-UDL-L21.6-TW-30K.IES

Maximum Candela = 399.734 Located At Horizontal Angle = 45, Vertical Angle

#1 - Vertical Plane Through Horizontal Angles (45 - 225) (Through Max. Cd.)

#2 - Horizontal Cone Through Vertical Angle (87) (Through Max. Cd.)







